

# Point-of-use Tankless Electric Water Heater

# Available 3–27 kW in single phase voltages

Instantaneous design reduces stand by heat loss and significantly lowers operating costs

# Constructed with high grade materials to ensure long operating life

#### Simple to install and operate

- Compact space saving design
- Engineered to ensure reliable operation
- Wide selection of sizes



#### Applications

Point-of-use, single or multiple lav sinks, condos and apartments, whole house.

#### Over 100 years of water heating expertise

Hubbell water heaters are the right choice for your commercial and industrial applications. We have water heating solutions for most energy sources with storage capacities from 1–10,000 gallons all designed, engineered, and manufactured for reliability and longevity coupled with unparalleled support and service.

#### Tankless water heater for residential and commercial use

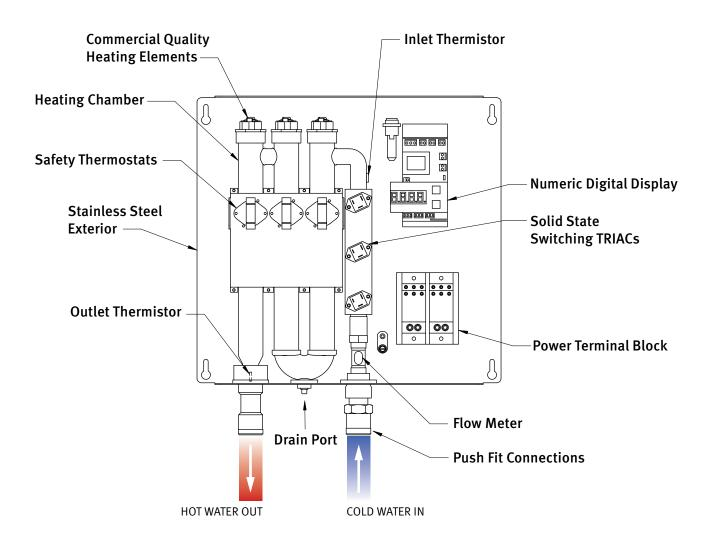
The Hubbell Tankless R electric water heater is a highly reliable and easily maintained heater designed for point-of-use or whole house operation. The R is compact, extremely efficient, takes up minimal space and reduces operating costs. Hubbell's vast experience, meticulous engineering and advanced technology ensure that you can rely on the Hubbell Tankless R or your water heating needs in even the most demanding applications. The Hubbell Tankless is the right choice for your water heating needs and provides you with an energy efficient, trouble-free and long-lasting heater.





### Inside the Tankless R

The Hubbell Tankless R uses only the power needed to heat water on demand, while delivering an accurate and consistent water temperature. The controller continually processes the flow rate along with the inlet and outlet temperature to determine the amount of energy needed to achieve the desired water temperature. Fast-acting TRIACS modulate the heating elements to the precise level needed to meet the demand.



## 🔥 HUBBELL

### **Technical Features**

#### **Temperature Controller**

A sophisticated electronic temperature controller with LED digital display provides the user interface. The temperature controller processes all flow and temperature data and calculates the precise amount of power needed to meet demand.

Operator Control Capabilities							
Power Limiting	This feature allows the user to limit the kW rating of the unit by a specific percentage and effectively lower the total amp draw of the unit.						
Diagnostics	Display inlet and outlet temperatures, flow rate and error codes to assist in troubleshooting.						
Cost Calculator	Determine the exact cost of operating the heater. Input your cost per kW·Hr and the controller displays total kW·HRs consumed, total cost of operation, and total hot water usage (shown in gallons or liters).						
Temperature Control	Set the digital display to the desired water temperature in °F or °C. Fully adjustable in 1° increments from 32–194°F (0–90°C). A user adjustable +/– 3° calibration feature provides additional control for superior accuracy.						

#### **Full Heater Modulation**

Each heating element is switched on/off using a fast acting solid state TRIAC with zero cross over firing control. This switching action provides full modulation of each heating element, ensuring that the precise amount of heat is added to meet demand. To improve operating efficiency and component longevity, each triac is mounted to a heat sink located on the incoming supply piping so that heat generated by the TRIAC during the switching process is dissipated into the water.

#### **Proper Power Integrity**

All Hubbell Tankless water heaters, including all 3 phase models, are engineered to operate as a balanced load and operate at 0.999 Power Factor. All Hubbell 3 phase models are designed for 3 wire (3 live, 1 ground) and 4 wire power systems and draw equal current across all conductors to maintain the power integrity of the users electrical system. Hubbell does not recommend the use of heaters that operate as an unbalanced load. All load switching in Hubbell tankless models is performed as zero cross over, eliminating phase angle firing interference and associated EMI issues.

#### Full Resource Staging

The Hubbell Tankless control system ensures that usage is equalized across all heating circuits. To achieve this, once the controller has calculated the precise amount of kW required, all circuits are energized proportionally and independently energized and then time staggered between circuits. This full resource staging reduces EMI output, increases component longevity, and provides highly accurate and consistent hot water temperatures. For three phase models, all circuits are fully modulated and synchronized to operate as a balanced load.

#### **BACnet Module**

The Hubbell BACnet interface unit implements BACnet MS/TP protocol. The device comes from the factory ready to be operated. The unit can be reconfigured easily with a USB cable and the <u>BACnet Network Utility program</u> located on the Hubbell website. The BACnet includes features such as set temperature, power limiting, power setting, temperature in and out, flow rate, flowmeter error and leak detections. Note that internet protocol is not supported.

### A HUBBELL

### hubbell tankless R

# **Heater Specifications**

**Standard Equipment** 

and one (1) year parts

Digital temperature controller

Pressure drop: 3 psi @ 4 GPM

3/4" press fit inlet and outlet connectionsWarranty: five (5) year heating chamber

Heating Chamber	Copper and Bronze
Capacities	3 thru 27 kW
Orientation	Wall Mounted
Voltage	240 / 220 / 208 Volt
Phases	1Φ
Power Factor	0.999
Thermal Efficiency	98% +
Inlet / Outlet Size	3/4" Push Fit
Min/Max Flow	0.2 GPM Min / 8.0 GPM Max
Thermostat Range	32 -140°ғ / 0-60°с
Hi-Limit	150°F (Fixed temperature)
Design WP	150 psi
Design TP	300 psi
Elements	Incoloy 800
Standby Power	< 3 Watts
Heating Chamber	Residential: 5 Years
Warranty	Commercial: 5 Years
Electrical Warranty	Residential: 1 Year
	Commercial: 1 Year
Enclosure	Stainless Steel Brushed Finish
Max Inlet Temp	150°F



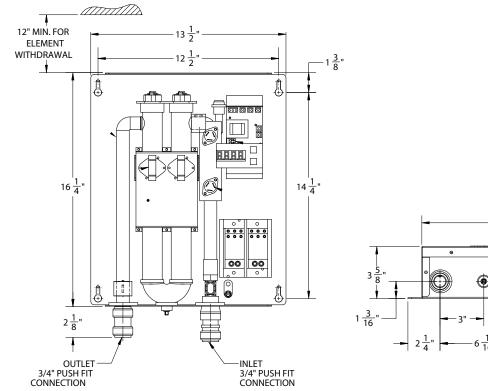
All information is subject to change without notice. Consult factory for submittal drawings.

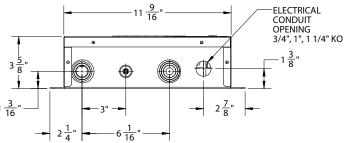
٠

٠

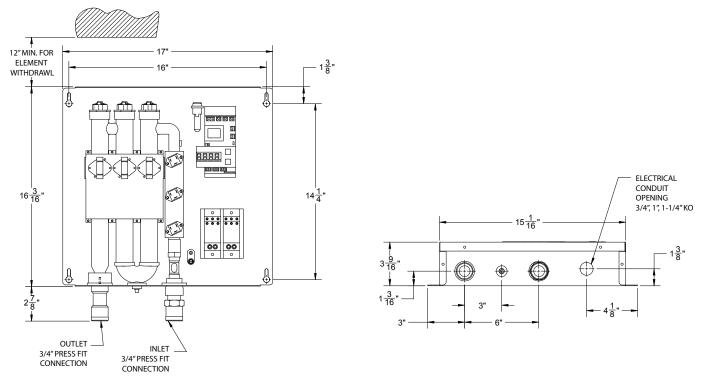


## **2 Element Dimensions**





### **3 Element Dimensions**



All information is subject to change without notice. Consult factory for submittal drawings.



#### **2 Element Heating Capacity and Amperage Chart**

				Heating C	apability in (	Max Ar	Max Amps at 100% Output			
kW Ratings at Various Voltages				Rise (⁰F∆T)				1 Phase Voltages		
Base Model	240V	220V	208V	<b>40</b> ⁰F∆t	60°ғ∆т	80° <b>⊧∆</b> т	100°F ΔT	240V	220V	208V
	3			0.51	0.34	0.26	0.20	12.5		
R003-25		2.52		0.43	0.29	0.21	0.17		11.4	
			2.25	0.38	0.26	0.19	0.15			10.8
	4.5			0.77	0.51	0.38	0.31	19		
R005-2S		3.78		0.64	0.43	0.32	0.26		17.1	
			3.37	0.57	0.38	0.29	0.23			16.2
	7			1.19	0.80	0.60	0.48	29		
R007-25		5.88		1.00	0.67	0.50	0.40		26.7	
			5.2	0.89	0.59	0.44	0.35			25
	9			1.54	1.02	0.77	0.61	37.5		
R009-25		7.56		1.29	0.86	0.64	0.52		34.3	
			6.7	1.14	0.76	0.57	0.46			32.2
	11			1.88	1.25	0.94	0.75	46		
R011-25		3.24		1.58	1.05	0.79	0.63		42	
			8.2	1.40	0.9	0.70	0.56			9.4
	14			2.39	1.59	1.19	0.96	58		
R014-25		11.76		2.01	1.34	1.00	0.80		53.4	
			10.5	1.79	1.19	0.90	0.72			50.4
	16			2.73	1.82	1.36	1.09	67		
R016-25		13.44		2.29	1.53	1.15	0.92		61	
			12	2.05	1.36	1.02	0.82			57.6
	18			3.07	2.05	1.54	1.23	75		
R018-25		15.12		2.58	1.72	1.29	1.03		68.7	
		.5.12	13.5	2.00	1.54	1.15	0.92			64.9

Alternate voltages including 277, 380, 415, 440, 575 and 600 volts available. Please consult the factory for exact kW availability in these voltages. • For 3 phase voltages please reference Hubbell model TX brochure.



All information is subject to change without notice. Consult factory for submittal drawings.



#### **3 Element Heating Capacity and Amperage Chart**

	kW Ratings at Various Voltages			Heat	Heating Capability in GPM at F°			Max Amps at 100% Output				
					Temperature Rise (°F∆T)				1 Phase Voltages			
Base Model	277V	240V	220V	208V	40°F∆T	60°F∆T	80°F∆T	100°F∆T	277V	240V	220V	208V
	7				1.29	.79	.59	.48	25.3			
R07-3W		5			.85	.57	.43	.34		20.8		
KU7-3W			4.5		.76	.51	.38	.30			20.5	
				4	.68	.46	.34	.27				19.2
	9				1.54	1.03	.76	.61	32.5			
DOO 214		6.7			1.14	.76	.57	.46		27.9		
R09-3W			5.7		.97	.65	.49	.39			25.9	
				5	.85	.57	.43	.34				24.0
	10.7				1.83	1.22	.91	.73	38.6			
D011 2W		8			1.37	.91	.68	.55		33.3		
R011-3W			6.7		1.15	.76	.57	.46			30.5	
				6	1.02	.68	.51	.41				28.8
-	14.3				2.45	1.63	1.22	.98	51.6			
		10.7			1.82	1.22	.92	.73		44.6		
R014-3W			9		1.54	1.03	.77	.62			40.9	
				8.1	1.38	.92	.69	.55				38
	15.4				2.63	1.75	1.31	1.05	55.6			
R016-3W		11.5			1.96	1.31	.98	.79		47.9		
KU10-3W			9.7		1.65	1.10	.83	.66			44.1	
				8.7	1.48	.99	.74	.59				41.8
		18			3.08	2.05	1.54	1.23		75		
R018-35			15.1		2.58	1.72	1.29	1.03			68.6	
				13.5	2.31	1.54	1.15	.92				64.9
		21			3.58	2.39	1.79	1.43	87.5			
R021-3S			17.64		3.01	2.01	1.50	1.20			80.1	
				15.75	2.69	1.79	1.34	1.07				75.7
		24			4.09	2.73	2.05	1.64	100			
R024-35			20.16		3.44	2.29	1.72	1.38			91.6	
				18	3.07	2.05	1.54	1.23				86.5
		27			4.61	3.07	2.30	1.84	112			
R027-3S			22.68		3.87	2.58	1.93	1.55			103	
				20.25	3.45	2.30	1.73	1.38				97.3

• Alternate voltages including 277, 380, 415, 440, 575 and 600 volts available. Please consult the factory for exact kW availability in these voltages.

• For 3 phase voltages please reference Hubbell Tankless HX/TX brochure.

All information is subject to change without notice. Consult factory for submittal drawings.

### 🔥 HUBBELL

#### **Variables to Solve For**

**Step 1:** Solve for the unknown using the formulas below.

kW Requirement: GPM x	°F∆T x	0.1465 =	kW
Temperature Rise: kW x 6.824 ÷		_GPM =	°F∆T
Flow Rate:	0547	CDU	

kW x 6.824  $\div$  \_\_\_\_\_ °F $\Delta$ T = \_\_\_\_\_ GPH

**Step 2:** Choose the Tankless model with the kW rating which meets the peak demand (GPM) and required temperature rise ( $^{\circ}F\Delta T$ ) for your application.

**Step 3:** Choose the supply voltage available. Note the total amperage draw of the unit and verify availability.

## **Voltage De-Rating Factors**

Rated Voltage	Applied Voltage	De-Rating Factor
240V	230V	92%
240V	220V	84%
240V	208V	75%

When the actual supply voltage (applied voltage) is different than the design voltage (rated voltage) the resulting kW output will be affected. Please see the chart for typical voltage de-rating factors, or use the following formula.

Applied Voltage<sup>2</sup>

Rated Voltage<sup>2</sup> X Rated kW = kW output at applied voltage



#### **Metric Conversions**

Liters × 0.2641 = Gallons Gallons × 3.79 = Liters Gallons × 0.003785 = m<sup>3</sup> m3 × 264.2 = Gallons  $1^{\circ}C\Delta T = 1.8^{\circ}F\Delta T$  $^{\circ}F = (^{\circ}C × 1.8) + 32$  $^{\circ}C = (^{\circ}F - 32) × 0.556$ psi × 0.06896 = Bar Bar × 14.5 = psi psi × 6.86 = kPa kPa × 0.1456 = psi Kg ÷ (cm<sup>2</sup> x 14.28) = psi psi × 0.07 = Kg ÷ cm<sup>2</sup> Lbs × 0.4536 = Kg Kg × 2.2 = Lbs

All information is subject to change without notice. Consult factory for submittal drawings.

### 🔥 HUBBELL

#### 2 Element Design

Base	kW Ratings	De	-Rated k	Shipping	
Model	277	240V	220V	208V	Weight
R003-25	—	3	2.5	2.2	17lbs
R005-2S	—	5	3.7	3.3	17lbs
R007-2S	—	7	5.8	5.2	17lbs
R009-25	—	9	7.5	6.7	17lbs
R011-25	—	11	9.2	8.2	17lbs
R014-2S	—	14	11.7	10.5	17lbs
R016-2S	—	16	13.4	12	17lbs
R018-25	—	18	15.1	13.5	17lbs

**Note:** Models above are rated for 240 Volt, 1 phase. De-rated kW values for 220V and 208V are shown for reference only.

Optional Equipment Code.

## **3 Element Design**

Base	kW Ratings	De	-Rated k	Shipping	
Model	277	240V	220V	208V	Weight
R007-3W	7	_	_	_	21lbs
R009-3W	9	_	—	_	21lbs
R011-3W	11	_	_	_	21lbs
R014-3W	14	_	_	_	21lbs
R016-3W	16	_	—	_	21lbs
R018-3W	18	_	—	_	21lbs
R021-3S	_	21	17.6	15.7	21lbs
R024-35	_	24	20.1	18	21lbs
R027-3S	_	27	22.6	20.2	21lbs

**Note:** Models above are rated for either 277V or 240Volt 1 phase, as per model number. De-rated kW values for 220V and 208V shown for reference only.

Optional Equipment Code.

#### Example: R011-3W-G16

A Hubbell Tankless R electric water heater rated at 11 kW with 3 heating elements and powered with 277 volt, single phase, 60 Hz, with optional NEMA 4X Rating.

#### **Optional Equipment**

**Note:** Optional equipment must be called out in the written specifications, use the codes below.

#### Controller

- **C35** BACnet communication module with T1000 digital controller
- **C51** Remote Control Display allows the heater to be installed in a remote location. The 3" x 5" NEMA 4 display enclosure can be located up to 25' from the heater

#### General

- **G3** Enclosure Heater (Specify minimum temperature expected)
- **G9** Explosion resistant construction (Specify Class, Division, Group, and Temperature Class)
- G16 NEMA 4X rating
- G17 NEMA 4 rating

Please note: Optional equipment may impact overall dimensions and weight. Please request submittal drawing from factory.

#### **Available Accessories**

**Inlet and Outlet Valve Assembly:** Simplifies installation and includes unions, shut offs, check valve, drain ports and pressure relief valve. Part #LFTWH-UT-HC-RV

**Air Separator:** to clear the incoming cold water of micro air bubbles, sand, dirt and rust. Recommended for use with well water systems. Part #AIR-SEPARATOR-3/4"

**Descaler Kit:** simplifies the process of cleaning the heater and removal of mineral deposits. Part **#DESCALER-WHITLAM-FLOW** 

**ASSE 1070 Code Compliant Thermostatic Mixing Valve:** to increase the amount of hot water available. Valve is 1/2" (-UT) size and adjustable from 80-120°F. Typically used when supplying hot water to multiple lavs from a single water heater. Part #LFMMVM1-UT

Part #	Part #
Part #	Part #

All information is subject to change without notice. Consult factory for submittal drawings.

H1104-A-20250110